



Claiming Child Care Subsidy (CCS)

A GUIDE FOR FAMILIES

Welcome

There are 5 key steps to ensuring you are eligible for childcare subsidy.

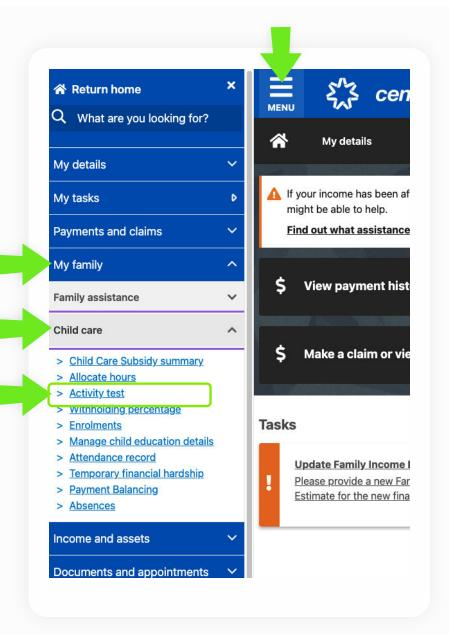
Head to my.gov.au and log in or register as a new user. If you haven't done it before, you'll need to link your myGov account to Centrelink and complete the Centrelink registration.





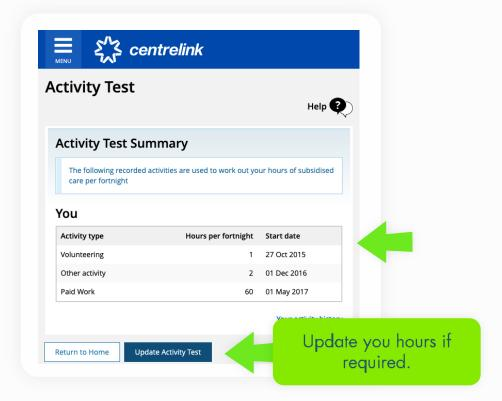
2. Confirm your Activity Hours





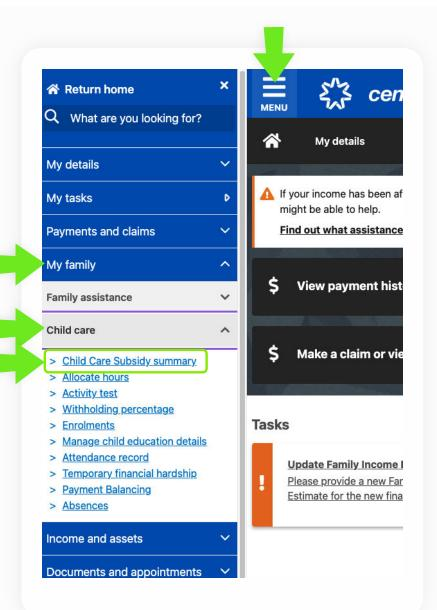
Within the main menu, navigate to:

> My Family > Child Care > Activity Test



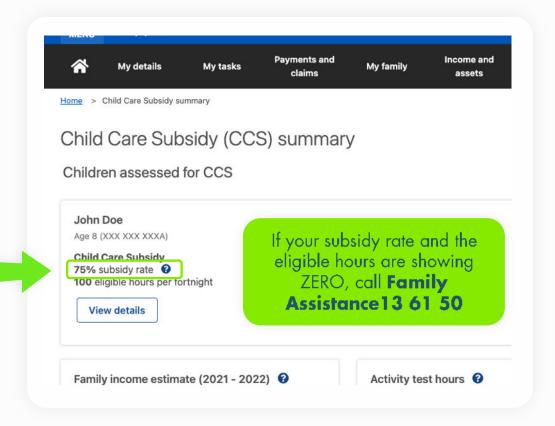
3. Check your Subsidy Rate





Withing the main menu, navigate to:

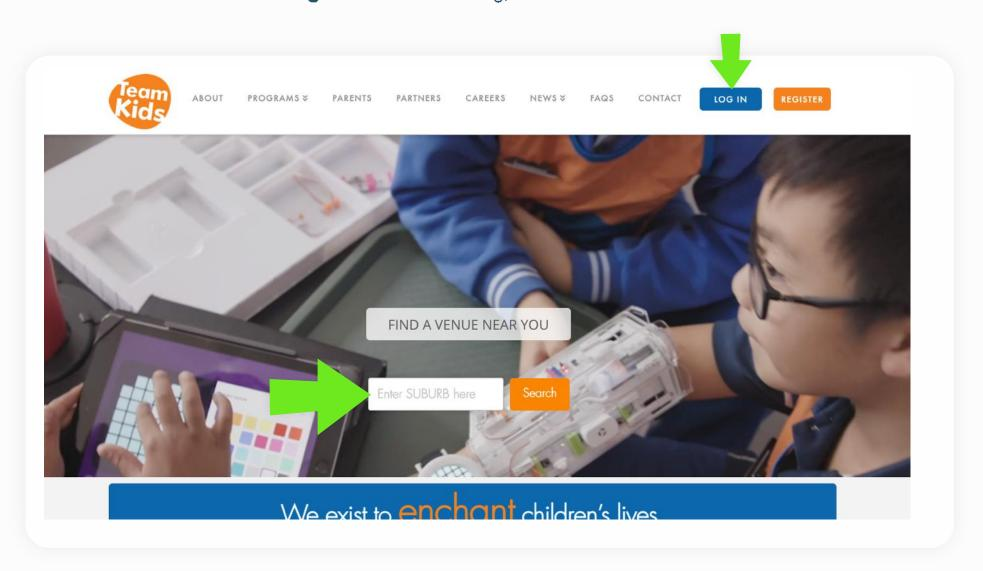
> My Family > Child Care > Child Care Subsidy Summary



4. Book with Teamkids

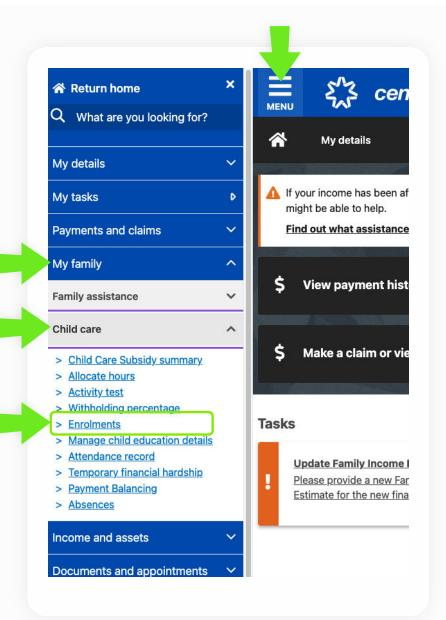


Head to teamkids.com.au and Log In to make a booking, OR search for a venue first.



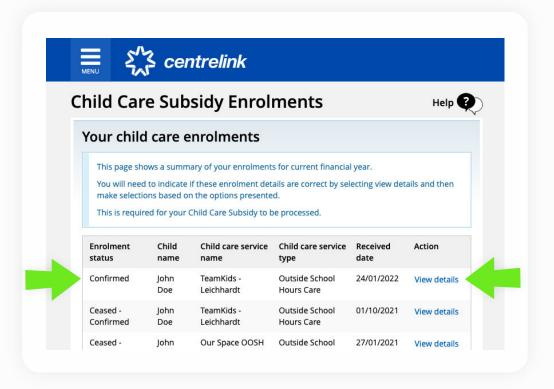
5. Confirm your Enrolments





Back on the Centrelink portal, navigate to:

> My Family > Child Care > Enrolments



Check all enrolments have been confirmed, if not go to 'view details' and follow the prompts to confirm.

You're done!

Your child care subsidy is now sorted!

TeamKids is here to help.

If you get stuck, simply give us a call

1300 035 000

